





Round Up Donor Registration Process

Step-by-step guide for donors to sign up for Round Up donations

HARNESS

ROUND UP GIVING SIGN UP PROCESS [via Harness]

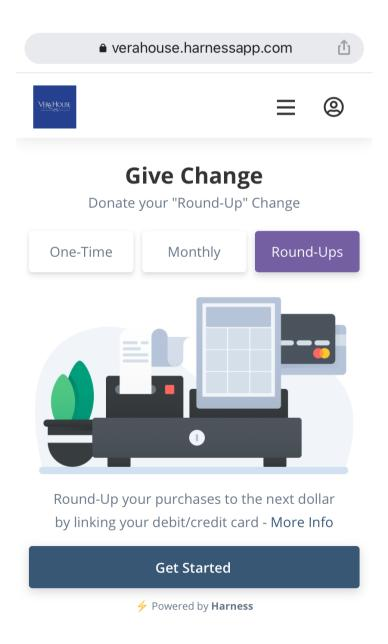
- 1. Once on your charity's donate page, click ROUND UPS
- 2. Click GFT STARTED
- 3. Connect a debit/credit card and click CONTINUE
- 4. View the "Authorize Round Ups" info page and click CONTINUE
- 5. Choose your bank from the list (or use search bar)
- 6. Input your bank log in information
- 7. Choose the account the card you input is connected to
- 8. Designate your funds to a certain campaign (OPTIONAL)
- 9. Set a monthly cap (this can always be adjusted later) & click SUBMIT







1. Click our link at https://verahouse.harnessapp.com/wv2/donate?
checkout=1226, Round-Ups should be highlighted. Click "Get Started"

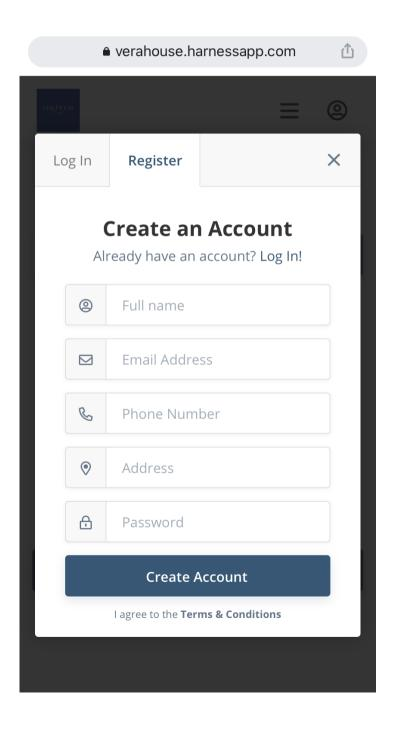








2. Add your information to create an account

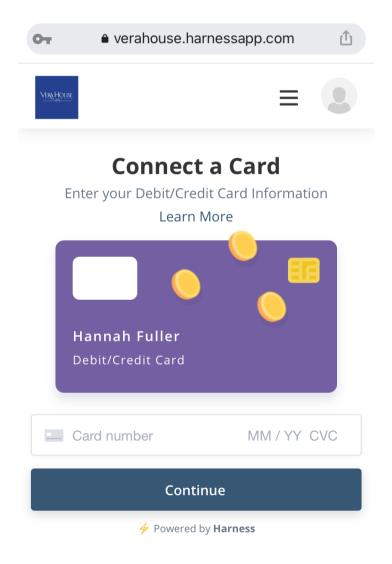








3. Enter the card information for the credit or debit card you'd like to round-up your change on



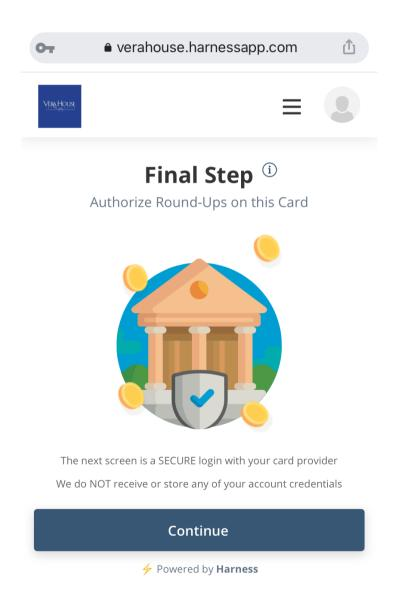








4. On the "Final Step" screen, click "Continue" to connect your bank with the Harness app



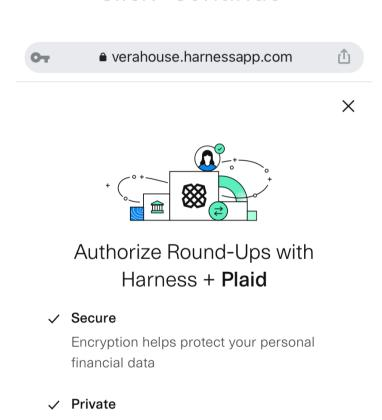






5. You will be taken to a page to connect your card with Harness and their payment processing program, Plaid.

Click "Continue"



By selecting "Continue" you agree to the <u>Plaid End User</u> <u>Privacy Policy</u>

Your credentials will never be made accessible to Round-Up Donations


Continue







6. Find or search your card's bank provider. For this example, we will use Chase. After choosing your bank, you will be redirected to their site for authorization.

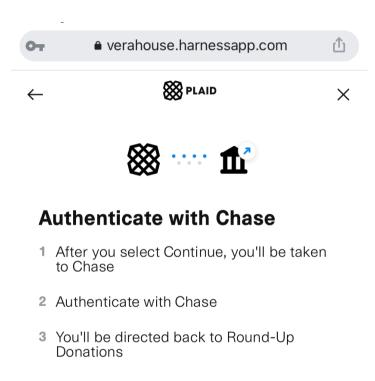








7. You will go through a few authentication and approval screens outlined in the next few pages to authorize the round-ups



Continue







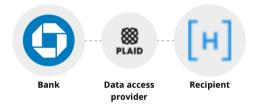
Share Chase Accounts

Cancel

How to connect with Harness Change

By connecting with Harness Change, you'll also be giving access to Plaid, the service Harness Change uses to collect data.

Review both companies' terms of use and privacy policies to learn how they'll use your data, or if they plan to share or sell it.



You can manage their access from your Chase account:

- They won't have access to your username, password, and full account numbers
- & You choose which accounts to connect
- You can stop sharing at any time

Next Cancel







Share Chase Accounts Cancel

What Harness Change wants to know

Account numbers (Chase will substitute these)

Harness Change requires account and routing numbers to allow transactions from eligible checking and savings accounts. To help protect you from fraud, we share "virtual account numbers" instead—they work the same as actual account numbers when used by authorized third parties.

Note: It may take up to 24 hours before you can start making transactions.

- Account names, types and other details
- ▶ Balances, transactions and rewards
- Contact info

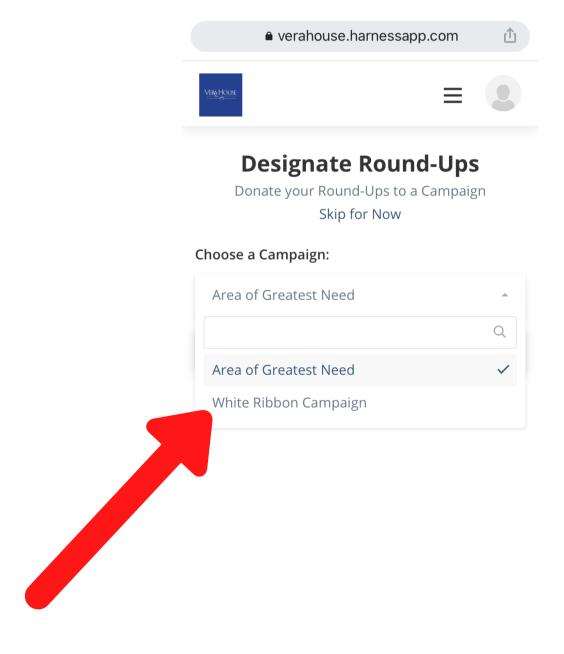
Next
Cancel







8. Once you authorize your bank for round-ups, you will be taken back to Harness and will be able to chose which campaign you'd like to donate to. for March we suggest our White Ribbon Campaign!



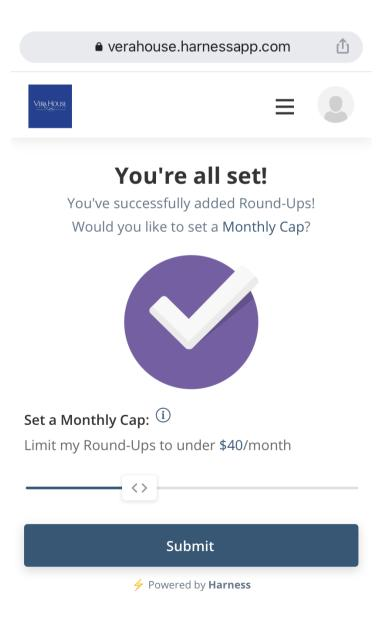
NO EXCUSE FOR ABUSE





Engage Educate Empower

9. Congrats! You're set up for round-ups! You can stop here if you want to round-up through the month with no limit, or you can set a monthly cap on round-ups if you don't want to exceed a certain amount. With a Monthly Cap, Harness will stop rounding up purchases on your card if you hit your cap during the month!

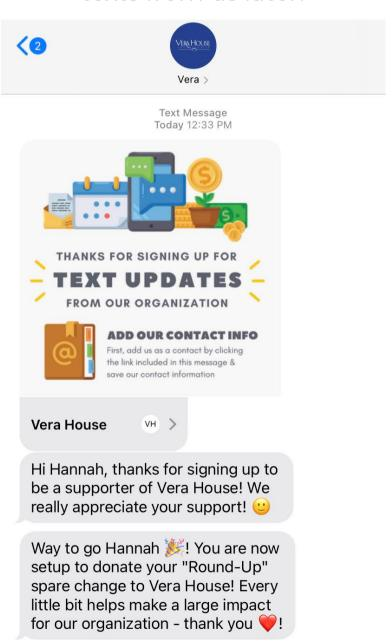








10. You should also then receive a text confirming your set up, and you can add Vera House as a contact for reference if you get texts from us later!













Questions?

Contact Hannah Fuller at

hfuller@verahouse.org

or

(315) 425-0818 x2271